# SUPPLY VOLTAGE MONITOR

**ISSUE 4 – JULY 2006** 

ZM33164

#### **DEVICE DESCRIPTION**

The ZM33164 is a three terminal under voltage monitor circuit for use in microprocessor systems. The threshold voltage of the device has been set to 4.3volts making it ideal for 5 volt circuits.

Included in the device is a precise voltage reference and a comparator with built in hysteresis to prevent erratic operation. The ZM33164 features an open collector output capable of sinking at least I0mA which only requires a single external resistor to interface to following circuits.

Operation of the device is guaranteed from one volt upwards, from this level to the device threshold voltage the output is held low providing a power on reset function. Should the supply voltage, once established, at any time drop below the threshold level then the output again will pull low.

The device is available in a TO92 package for through hole applications as well as SOT223 for surface mount requirements.

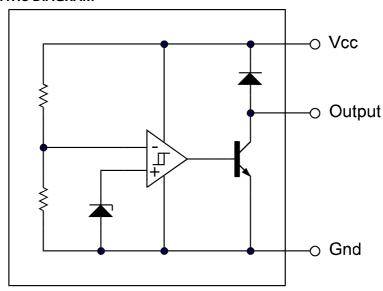
#### **FEATURES**

- SOT223 and TO92 packages
- Power on reset generator
- Automatic reset generation
- · Low standby current
- Guaranteed operation from 1 volt
- Wide supply voltage range
- Internal clamp diode to discharge delay capacitor
- 4.3 volt threshold for 5 volt logic
- 60mV hysteresis prevents erratic operation

## **APPLICATIONS**

- Microprocessor systems
- Computers
- Computer peripherals
- Instrumentation
- Automotive
- Battery powered equipment

## SCHEMATIC DIAGRAM





# ZM33164

## **ABSOLUTE MAXIMUM RATING**

Input Supply Voltage -1 to 12V **Power Dissipation** 

Offstate Output Voltage 12V TO92 780mW **Onstate Output** SOT223 2W(Note 2)

Sink Current(Note 1) Internally limited

Clamp diode

Forward Current(Note 1) 100mA Operating junction 150°C temperature Operating Temperature -40 to 85°C -65 to 150°C Storage Temperature

**TEST CONDITIONS** 

(T<sub>amb</sub>=25°C for typical values, T<sub>amb</sub>=-40 to 85°C for min/max values (Note3))

## **COMPARATOR**

PARAMETER	SYMBOL	MIN	TYP.	MAX.	UNITS
Threshold Voltage High state output (Vcc increasing)	V <sub>IH</sub>	4.15	4.33	4.45	V
Threshold Voltage Low state output (Vcc decreasing)	V <sub>IL</sub>	4.15	4.27	4.45	v
Hysteresis	V <sub>H</sub>	0.02	0.06		V

## **OUTPUT**

Output sink saturation:	V <sub>OL</sub>				
(V <sub>cc</sub> =4.0V, I <sub>sink</sub> =8.0mA)			0.46	1.0	V
(V <sub>cc</sub> =4.0V, I <sub>sink</sub> =2.0mA)			0.15	0.4	V
(V <sub>cc</sub> =1.0V, I <sub>sink</sub> =0.1mA)				0.25	V
Onstate output sink current (V <sub>cc</sub> , Output=4V)	I <sub>sink</sub>	10	20	50	mA
Offstate output leakage current (V <sub>cc</sub> , Output=5V)	I <sub>oh</sub>		0.02	0.5	μΑ
Clamp diode forward voltage (I <sub>f</sub> =10mA)	V <sub>f</sub>	0.6	1.2	1.5	٧
Propagation delay (V <sub>in</sub> 5V to 4V, R <sub>I</sub> =10k, T <sub>amb</sub> =25°C)	T <sub>d</sub>		2.0		μs

## **TOTAL DEVICE**

Operating input voltage range	V <sub>cc</sub>	1.0 to 10			٧
Quiescent input current (V <sub>cc</sub> =5V)	Iq		175	260	μА

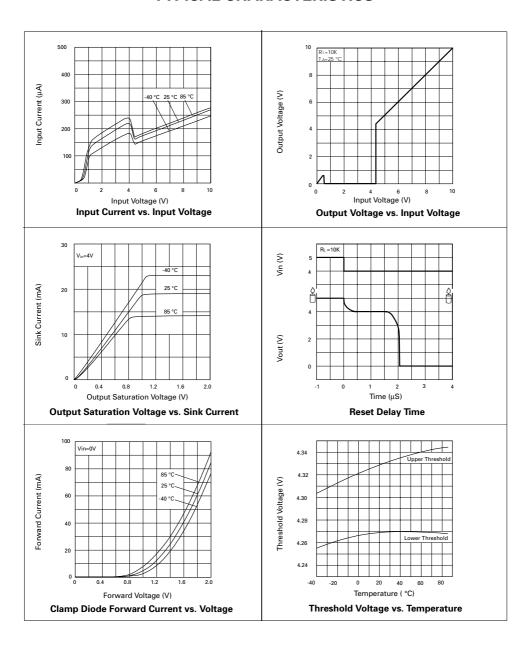
## Note:

1. Maximum package power dissipation must be observed
2. Maximum power dissipation for the SOT223 package is calculated assuming that the device is mounted on a PCB measuring 2 inches square.
3. Low duty cycle pulse techniques are used during test to maintain junction temperatures as along the ambient of processible.

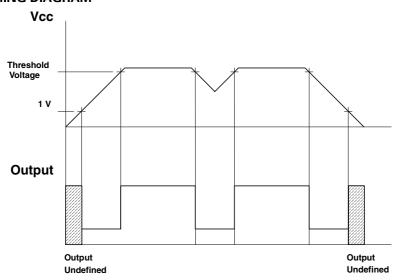
close to ambient as possible

# **ZM33164**

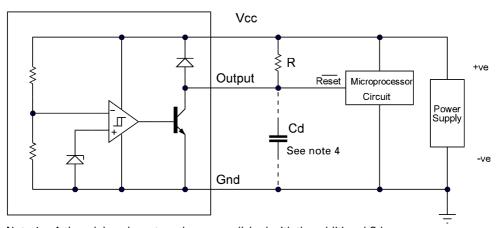
## **TYPICAL CHARACTERISTICS**



## **TIMING DIAGRAM**



## **APPLICATION CIRCUIT**



Note 4: A time delayed reset can be accomplished with the additional Cd.

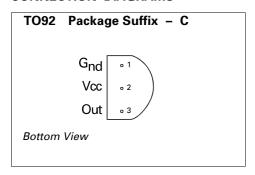
A time delayed reset can be accomplished with the additional Cd. 
$$T_{DY} = RCd \ln \left( \frac{1}{1 - \frac{V_{TH(mpu)}}{V_{in}}} \right) \qquad \qquad T_{DY} = Time \text{ (Seconds)}$$

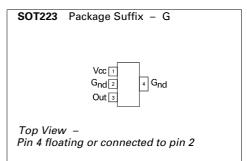
$$V_{TH} = Microprocessor \text{ Reset Threshold}$$

$$V_{in} = Power \text{ Supply Voltage}$$

## ZM33164

## CONNECTION DIAGRAMS





#### ORDERING INFORMATION

Part Number	Package	Part Mark
ZM33164G	SOT223	ZM33164
ZM33164C	TO92	ZM33164

## Zetex GmbH Streitfeldstraße 19

Furone

Streitfeldstraße 19 D-81673 München Germany

Telefon: (49) 89 45 49 49 0 Fax: (49) 89 45 49 49 9 europe.sales@zetex.com

#### Americas

Zetex Inc 700 Veterans Memorial Highway Hauppauge, NY 11788

Telephone: (1) 631 360 2222 Fax: (1) 631 360 8222 usa.sales@zetex.com

#### **Asia Pacific**

Zetex (Asia Ltd) 3701-04 Metroplaza Tower 1 Hing Fong Road, Kwai Fong Hong Kong

Telephone: (852) 26100 611 Fax: (852) 24250 494 asia.sales@zetex.com

## Corporate Headquarters

Zetex Semiconductors plc Zetex Technology Park, Chadderton Oldham, OL9 9LL United Kingdom

Telephone: (44) 161 622 4444 Fax: (44) 161 622 4446

hq@zetex.com

## For international sales offices visit www.zetex.com/offices

Zetex products are distributed worldwide. For details, see www.zetex.com/salesnetwork

This publication is issued to provide outline information only which (unless agreed by the company in writing) may not be used, applied or reproduced for any purpose or form part of any order or contact or be regarded as a representation relating to the products or services concerned. The company reserves the right to alter without notice the specification, design, price or conditions of supply of any product or service.